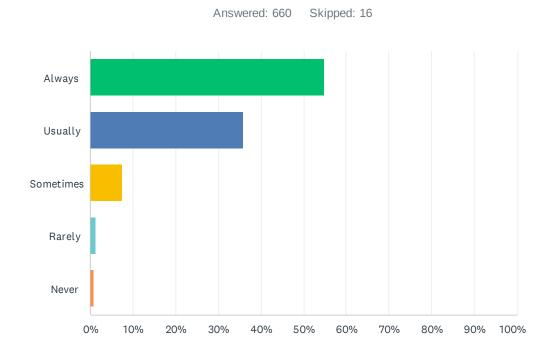
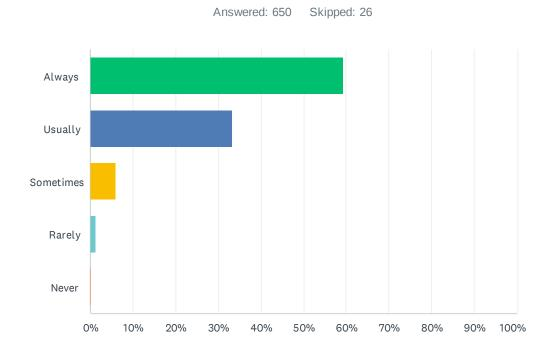
Q1 Are you satisfied with the level of service provided by the San Ramon Police Department?



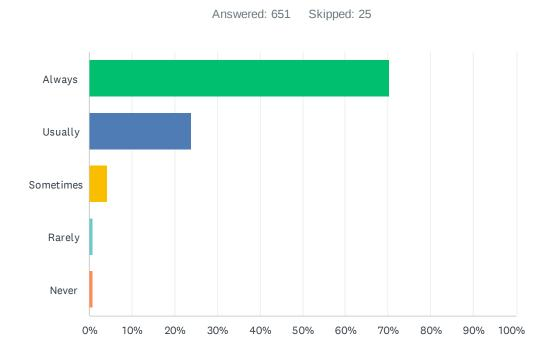
ANSWER CHOICES	RESPONSES	
Always	54.70%	361
Usually	35.76%	236
Sometimes	7.42%	49
Rarely	1.21%	8
Never	0.91%	6
TOTAL		660

Q2 Is the San Ramon Police Department responsive to the Community?



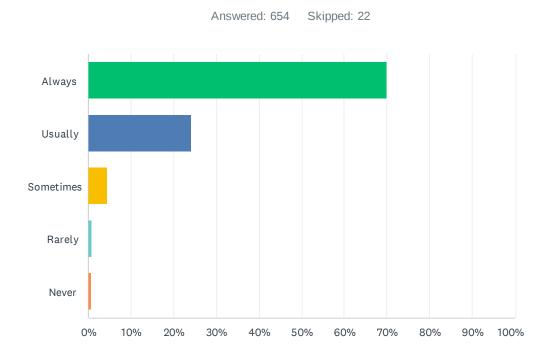
ANSWER CHOICES	RESPONSES	
Always	59.23%	385
Usually	33.23%	216
Sometimes	6.00%	39
Rarely	1.38%	9
Never	0.15%	1
TOTAL		650

Q3 Does the San Ramon Police Department provide law enforcement services with integrity?



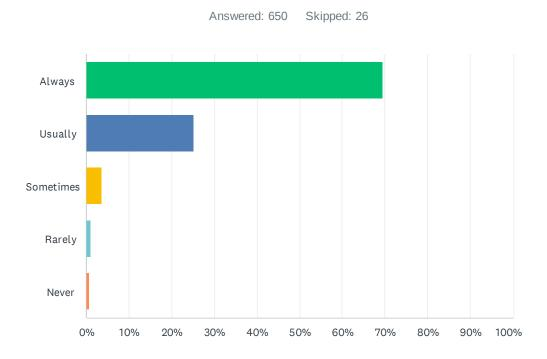
ANSWER CHOICES	RESPONSES	
Always	70.35%	458
Usually	23.81%	155
Sometimes	4.30%	28
Rarely	0.77%	5
Never	0.77%	5
TOTAL		651

Q4 Does the San Ramon Police Department safely provide law enforcement services to the San Ramon Community?



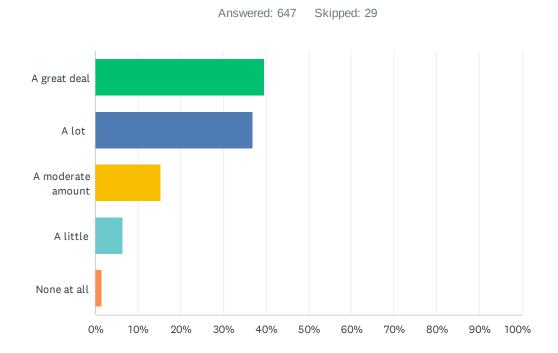
ANSWER CHOICES	RESPONSES	
Always	69.88%	457
Usually	24.16%	158
Sometimes	4.43%	29
Rarely	0.92%	6
Never	0.61%	4
TOTAL		654

Q5 Is the San Ramon Police Department professional in its approach to providing law enforcement services to the Community?



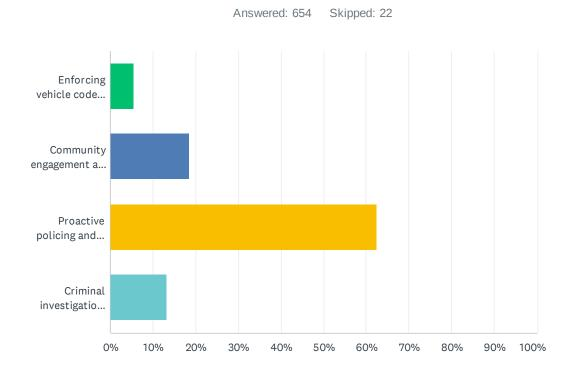
ANSWER CHOICES	RESPONSES	
Always	69.54%	452
Usually	25.08%	163
Sometimes	3.69%	24
Rarely	1.08%	7
Never	0.62%	4
TOTAL		650

Q6 Does the San Ramon Police Department actively engage with members of the San Ramon Community?



ANSWER CHOICES	RESPONSES	
A great deal	39.72%	257
A lot	36.94%	239
A moderate amount	15.46%	100
A little	6.49%	42
None at all	1.39%	9
TOTAL		647

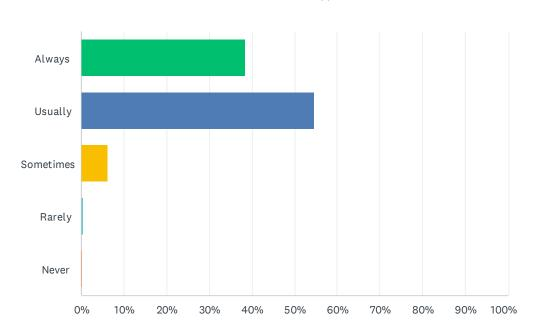
Q7 What is the most important aspect of police services provided by the Officers of the San Ramon Police Department?



ANSWER CHOICES	RESPONSES	
Enforcing vehicle code violations committed by drivers	5.50%	36
Community engagement and crime prevention education	18.65%	122
Proactive policing and crime suppression	62.54%	409
Criminal investigations and post-crime follow up	13.30%	87
TOTAL		654

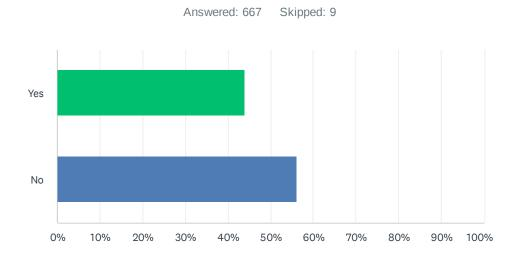
Q8 Do you feel safe in San Ramon?





ANSWER CHOICES	RESPONSES	
Always	38.36%	257
Usually	54.63%	366
Sometimes	6.27%	42
Rarely	0.45%	3
Never	0.30%	2
TOTAL		670

Q9 Have you had any direct interaction with a member(s) of the San Ramon Police Department within the last two years?



ANSWER CHOICES	RESPONSES	
Yes	43.93%	293
No	56.07%	374
TOTAL		667

Q10 Do you have any recommendations on how the San Ramon Police Department could improve its service to the San Ramon Community? (Optional)

Answered: 334 Skipped: 342